

Innovation for the next generation



# **ML4039-JIT**

4 Lane 8.5-15 & 21-30 Gbps/lane 100G Bit Error Rate Tester

Stress Signal Generation RJ/BUJ/PM-SJ/FM-SJ/RI | Vertical & Horizontal Eye Closure | Bathtub Curve Measurement | Eye Contour Measurement | Receiver Sensitivity | JTOL CAUI-4 Compliance Testing |

## Summary

With the accelerated growth of hyperscale datacenters, the performance demands on Ethernet network infrastructure is increasing exponentially, and customer expectations for high-speed data throughput is at an all-time high. As a result, Bit Error Rate Testers (BERT) have become a cornerstone for physical layer testing, from qualifying bit transmission for fiber optic and copper-wire digital data transmission lines to testing signal integrity.

A BERT generates a sequence of bits through a communication channel and the received bits are then compared against the transmitted bits. A Bit Error Ratio (BER) evaluates the full end-to-end performance of a connectivity system and assures communication reliability.

The ML4039-JIT is a 4x30 Gbps BERT that supports NRZ signal generation required for 100 Gb measurements. It is ideally suited for the production testing of systems, components, and Electro-Optical Modules. It supports the required test patterns defined by IEEE and OIF. Other features include signal-to-noise ratio (SNR) and histogram measurements, as well as transmitter and receiver equalizers.



# **ML4039-JIT**

## **100G BERT**

### Introduction

The ML4039-JIT series is a state of the art 4 Lane Pulse Pattern Generator and Error Detector with Jitter Generator & Equalizer up to 30 Gbps. It is fully featured for lab and production testing of systems, components, and Electro-Optical Modules. It has low intrinsic jitter – typically 330 fs – and features built-in jitter and interference modulators specifically designed to enable easy CAUI4 compliance testing. It is available in both benchtop and cPCI form factors.

## **Key Features**

#### **Transmit**

- 8.5-15 and 21-30 Gbps data rate
- Low intrinsic jitter
- RJ (UUGJ)
- BUJ (UBHPJ)
- PM SJ 0.1 400 MHz, 100 ps max
- FM SJ 0.1 400 MHz, 6 UI max
- RI Gaussian noise differentially
- Automated J2/J9 measurement
- Eye contour measurement
- Bathtub measurement
- Intuitive comprehensive GUI
- Window and Linux API functions
- Repeatable traceable measurement

#### Receive

- BER measurement
- Receiver mask tolerance
- Automated JTOL

#### **General**

- Windows and Linux APIs
- LabVIEW, Python, C# examples
- Multiple modules can be controlled via Fast Ethernet 100 BASE-TX

## **Target Applications**

- Interconnect testing CFP2, CFP4, QSFP28
- Backplane testing
- Interference and crosstalk testing
- Receiver sensitivity testing
- Receiver jitter tolerance testing
- Electro-Optical module testing
- Electrical stressed eye testing for 100 Gbps Ethernet, MLD/CAUI application, OIF CEI-28G-VSR, CPPI-4, CAUI-4, 32G Fiber Channel chip to module

#### **ML BERT GUI**

- Tests 4-channel BER test at the same time
- Supports BER curve
- Provides multiple and single layouts of bathtub and eye contour

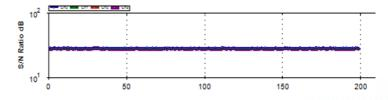


Figure 1: S/N Ratio over 200 captures

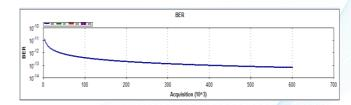


Figure 2: BER curve for one channel with 1 error inserted at the MSB and LSB respectively



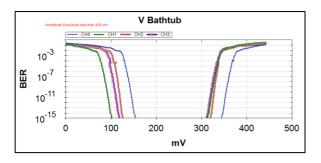


Figure 3: Multiple layouts of bathtub for four channels

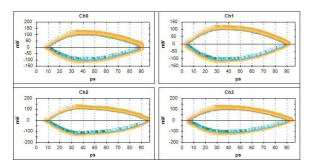


Figure 4: Multiple layouts of eye contour for four channels

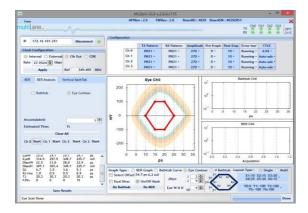


Figure 5: Single layout of Contour for one channel



## **Electrical Specifications**

Parameter	Specifications		
Bit Rate	NRZ: 8.5-15 Gbps / 21-30 Gbps		
TX Amplitude Differential	100 – 2000 mVpp		
Pattern	PRBS 7/9/15/23/31		
	User Defined Pattern 40 bits wide		
TX Amplitude Adjustment	Steps of 1 mV		
Pre-Emphasis	-		
Pre-Emphasis Resolution	-		
Intrinsic RJ	355 fs (typical)		
PM-SJ injection amplitude	>90 ps (typical)		
PM-SJ frequency range	0.1 – 400 MHz		
FM-SJ maximum amplitude	500 ps (typical at 100 kHz)		
FM-SJ maximum frequency	100 MHz		
RJ range in ps rms	Up to 12 ps rms		
BUJ range	>50 ps pk-pk (1.25 Gbps PRBS9 with 300 MHz LPF)		
Rise/Fall Time (20–80%)	< 14 / <14 ps at 25 Gbps		
Output Return Loss up to 10 GHz	-12 dB		
Output Return Loss (16 – 25 GHz)	-8 dB		
TX Skew Control Range	100 ps		
Lane to Lane Skew Resolution	0.5 ps		
Error Detector Maximum Input	1200 mV pk-pk differential		
Error Detector Input Sensitivity	30 mV pk-pk at 10.3125 Gbps / 60 mV pk-pk at 25 Gbps		
Eye Histogram Resolution	7 bits horizontal / 8 bits vertical		
Input CTLE Dynamic Range	10 dB		
Reference Clock Output	Bitrate / 8, 32 for 8.5 – 15 Gbps and bitrate / 8,80 for 21 – 30 Gbps		
Reference Clock Output Amplitude	1100 mVpp		
Reference Clock Input	R/32 for 8.5 – 15 Gbps and R/80 for 21 – 30 Gbps		
Reference Clock Input Amplitude	300 – 1900 mVpp		
TX/RX connectors	2.92 mm		
Power Requirement	100 – 240 V, 0.4 A		
Temperature Range	-		
Weight	-		
Dimensions LxWxH (cm)	30 x 22 x 9		



## **Mechanical Dimensions**

The ML4039-JIT is a benchtop instrument that fits in a 19-inch 2U rack. Two ML4039-JITs arranged side by side take up one 2U slot in your rack. MultiLane also supplies the needed brackets.



## **Ordering Information**

Option	Description	
ML4039-JIT	4 Channels 30 Gbps BERT (Benchtop or cPCI form factor)	
3YW	Total 3-year warranty	
CAL	Single calibration	
3YWC	<b>3YWC</b> Total 3-year warranty + 3 annual calibrations	

## **Recommended Accessories**

Instruments	Recommended Phase matched cable pairs	Alternative Phase matched cable sets	Comments
ML4039-JIT	8x MLCBPM-2.92-30	2x MLCBPM-2.92-30-8	2.92 mm connector 2x8 channel 30 cm
ML4039-JIT	8x MLCBPM-2.92-60	2x MLCBPM-2.92-60-8	2.92 mm connector 2x8 channel 60 cm

Please contact us at <a href="mailto:sales@multilaneinc.com">sales@multilaneinc.com</a>.





**North America** 

48521 Warm Springs Blvd. Suite 310 Fremont, CA 94539 USA +1 510 573 6388 Worldwide

Houmal Technology Park Askarieh Main Road Houmal, Lebanon +961 81 794 455 Asia

14F-5/ Rm.5, 14F., No 295 Sec.2, Guangfu Rd. East Dist., Hsinchu City 300, Taiwan (R.O.C) +886 3 5744 591